## PARTA





The Good, the Bad & the Annoying



## 2017 Chronology

\$1bn Eurobond plus \$0.5bn tap successful

)1

eview

NLC demands wage review

Naira crashed toN520/\$

Unemployment + underemployment rate at 34.8%

financial derivatives

Nigeria exits recession (grows 0.55%, revised to 0.72%)

Budget 2017 signed into law in May

• Forcados pipeline re-opens after 1 year of force majeure

IEFX window introduced on April 22

## 2017 Chronology

President Buhari returned after

time out in the U.K.

Economy expands 1.4% y-o-y

IATA ROE moved from N306

to N325 to N359

Unemployment +

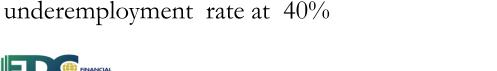
Fuel scarcity resurfaces

2018 budget submitted to

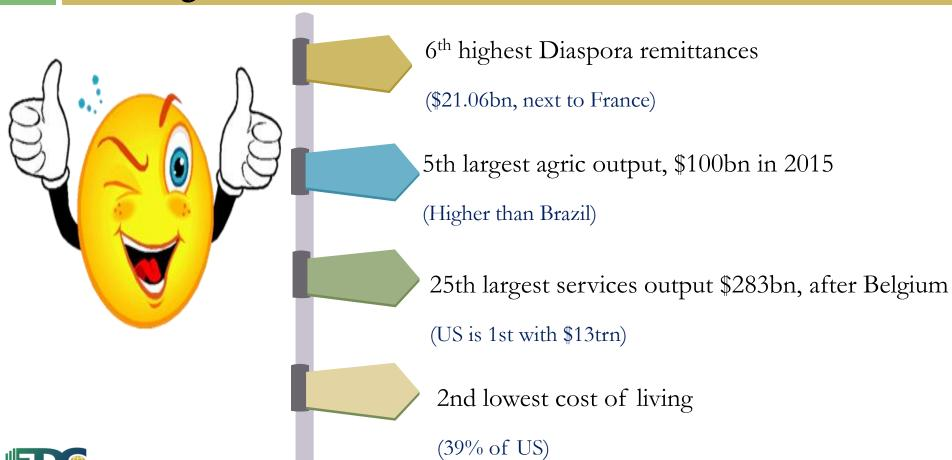
NASS Moody's downgraded Nigeria to B2,

8 Nigerian banks downgraded

Oil price crosses \$60pb threshold, production at 1.74mbpd



## The Good



## The Good

Rank	Country	% of adult business owners
1	Zambia	40.7
2	Senegal	38.6
3	Nigeria	36.6



- Next to Senegal
- 36.6% of adult population who are business owners/managers





- 108 million tonnes per annum
- 6th largest producer of cocoa
  - With 200,000 tonnes accounting for 13% of global production
- 25th in Fish & Aquaculture production with 1m tonnes





## The Bad



Rank	Country	Inflation Rate		
1	Venezuela	741%		
2	South Sudan	101.9		
3	Congo	67.57		



In November, 13th highest rate of inflation at 15.90%

Venezuela: 741% (Feb'17)



2nd highest level of deforestation (-57%)



1 in every 2 households was unemployed

Each household had 2 unemployed plus underemployed individuals



13th highest in the Poverty Pay Index

68.9% paid below \$2 per day



# The Ugly



20th highest death rate (12.2 in 1000)



Number of certified Nigerian refugees abroad: 168,000 (Ranks 18th highest in world)



55,800 people applied for political asylum (11th highest)



6th highest population of prisoners

- 68,259 prisoners (2017)
- US (11th) 2.1m





## The Ugly

7th highest terrorist attacks, after Yemen

■ 40.4% of adult population is illiterate

8th lowest life expectancy, 53.8 years

Highest is Monaco - 89.5 years

Rank	County	Illiteracy rate
1	Niger	80.9
2	Guinea	69.5
3	South Sudan	68
19	Mozambique	41.2
20	Nigeria	40.4
21	Guinea-Bissau	40.2



## PARTB







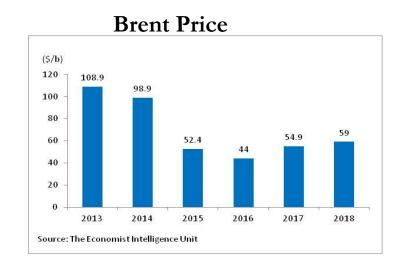
YEAR WITH LESS TO FEAR ??



### 2017 - MIXED FORTUNES

### More Propaganda and Less Analysis

- Remarkable progress
- Limited accomplishments
- Clearing up the mess
- Self inflicted wounds
- Higher misery index







## JANUARY 2017 - MOST LIKELY QUESTIONS

Where were you?

In Nigeria/ Diaspora/ Immigrant

How were you?



Miserable/ Happy/ Limping

What were you?

Affluent/ Average/ Survivor





## **ECONOMIC SCORECARD**



Indicators	January 2017	January 2018
Oil price (\$pb)	52.40	66.34
Exchange rate (N/ $\$$ )- Parallel PPP Value (N/ $\$$ )	490.00 324.38	363.00 335.47
External reserves (\$bn)	26.10	37.92
Inflation (%)	18.72	15.90 (Nov)
Unemployment Underemployment	14.20%(Q4'16) 21.00%(Q4'16)	18.80 21.20
Misery index	53.92	55.90
Stock market cap (N'trn)	8.90	13.61
Vacancy factor index	165	172



Source: EIU, FDC, NBS

## How the States Performed

#### Inflation

States with highest Inflation (%)		
Bauchi	23.63	
Nasarawa	19.90	
Kebbi	19.22	
Ebonyi	18.91	
Kaduna	17.90	
States with lowest Inflation (%)		
States with lowest	Inflation (%)	
States with lowest	Inflation (%) 15.08	
Ondo	15.08	
Ondo Imo	15.08 14.21	

### FAAC

States with highest FAAC (N'bn)					
Akwa Ibom	12.93				
Delta	12.81				
Rivers	11.24				
Bayelsa	10.10				
Lagos	7.68				
States with lowest FAAC (N'bn)					
Kano	5.97				
Kaduna	4.71				
Ogun	2.49				
Cross River	2.29				
Osun	1.17				

### Delinquent States

States with highest salary arrears				
Kogi	8-16 months			
Bayelsa	5-10 months			
Ekiti	5-8 months			
Benue	5-8 months			
States with lowest salary arrears				
Kano				
Kaduna				
Lagos				
Sokoto				



States with high FAAC have low inflation

## HOW THE STATES PERFORMED - MISERY INDEX









#### **The Worst**

State Rank	State	U + U %	Inflation %	Misery Index
1	Rivers	61.4	18.01	79.37
2	Jigawa	62.4	15.80	78.24
3	Kaduna	58.6	1 <i>7</i> .90	76.50
7	Kano	51.2	17.31	68.56

#### The Best

State Rank	State	U + U %	Inflation %	Misery Index
36	Taraba	13.4	16.18	29.59
35	Osun	19.0	16.37	35.36
34	Ogun	21.0	15.91	36.94
28	Lagos	32.7	15.59	48.33

U + U: Underemployment rate + Unemployment rate

Misery index= U+U+ Inflation rate



## **ECONOMIC EVALUATION**

# Things outside our control

#### Positive +

34% increase in oil price

#### **Negative** -

Presidential time-out

Environmental issues- Floods

Brexit

Geo –political tension

#### Positive +

Ease of doing business- Up 24 steps

Militancy curbed - Niger Delta

IE window & forex market transparency

War against corruption-lost steam & direction(Long on rhetoric, short on conviction)

Total Nigerian subscribers increased to

146m

Rising unemployment & underemployment

Apapa gridlock

Etisalat failed

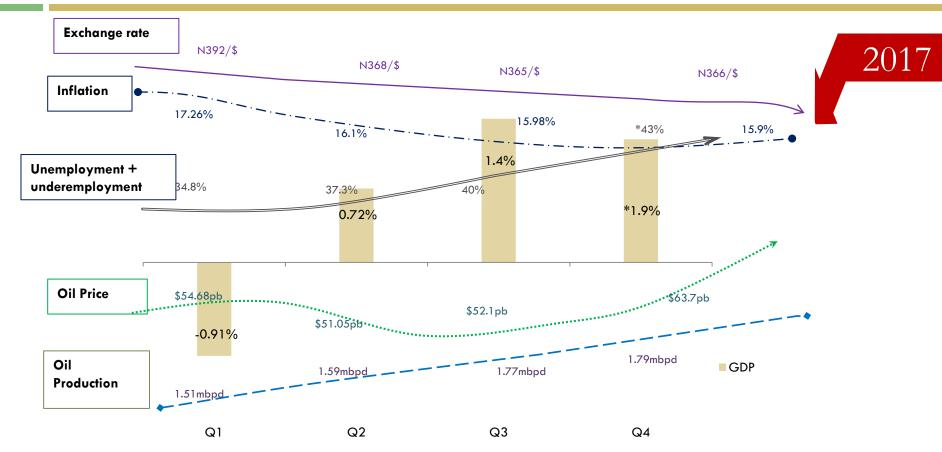
#### Negative -

Abuja airport (Disruption cost > Construction costs)

Credit ratings – 2 downgrades, 1 hold



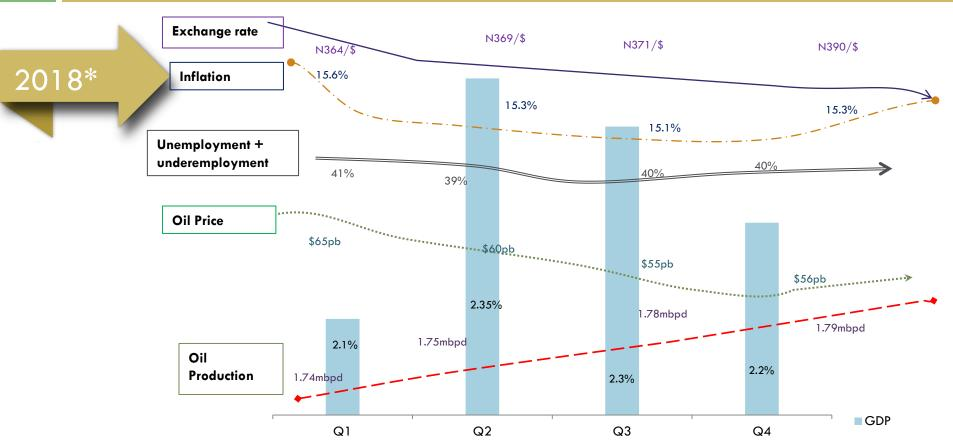
## 2017 (SPOT THE DIFFERENCE)





Source: EIU, FDC, NBS, \* FDC's forecast

## 2018 (SPOT THE DIFFERENCE)





## MR. AFFLUENT - NO SHAKING

	Jan'201 <i>7</i>	Jan'2018	Change
Transport	N323,000	N365,000	
(Lagos to London return	ticket)		T
Mobile Phone	N190,000	N200,385	1
Drinks (Champagne)	N18,000	N20,000	
Diesel	N270/ltr	N195/ltr	1





## MR. AVERAGE - SALARY FLAT & PRICES UP



	Jan'2017	Jan'2018	Change
Transportation (Lagos to Abuja)	N6,500	N9,000	1
Air fare (Los-Abj- Los)	N43,000	N57,000	
Soft Drink	N120	N150	
Android Phone	N80,000	N65,000	1
School Fees Primary (Corona)	N460,000	N480,000	



## SURVIVOR - SUFFERING & SMILING

### Minimum Wage Review

		TVIIIIIIIIIIIII VV a	ige rieview	
		2017	2018	Change
Transportation (Transportation	on(Lagos	N3,500	N4,500	
Phone		N4,500	N5,600	
Water	a series (Trace)	N90/per bag	N100/per bag	
Gala	d Cal Cal	N100	N100 (reduced beef strip)	





Palm Oil (25L)

Semolina(10kg)

Maize (50kg)

Garri (50kg)

Rice (50kg)

Flour (50kg)

Sugar (50kg)

Beans (oloyin)(100kg)

Cement (50kg)

**Average** 

FLOUR

Tomatoes (50kg)



RICE	PRI	CE BASK	KET CO	OMPARIS	ON	
		Jan 2017		Jan 2018		change



25%

8 greens, 2 reds

,	Bite	THE	TIT	110
	100	de la		110
	-	1		11/4
				4

	_	





THE PARTY OF THE P
-

PRIC	CE E	BASKE	ET C	OMPA	ARISON

F	PRIC	CE	BASK	ET	C	OMP.	ARIS	NC

N13,000

N1,800

N10,000

N8,000

N10,500

N16,000

N9,600

N16,000

N27,500

N2,500

2.8%

N11,4900

ŀ	PRIC	CE	BASK	KET	C	OMF	PARIS	ON
								_

RICE	PRICE BASKET COMPARISC

N16,500

N3,100

N13,250

N28,000

N15,000

N24,000

N11,000

N19,000

N22,500

N2,300

N15,465

**CPI** cumulative YTD

## THE WORLD IN 2018



1

Expected hike in Fed rates would be favorable to US banks and tough for Nigeria



Higher LNG demand and exports will push down the price of coal

2

Retail in Western Europe dampened by Brexit



Electric cars catch on

3


Average oil price of \$54pb will cap consumption in oil-rich countries





### IMPONDERABLES & VULNERABILITY

- Electoral Cycle
- \* Risk of Middle East tension
- Insurgency in the Niger Delta
- Brexit impact
- Minimum wage review
- Aggressive tax collection- VAIDS





## SUMMARY - 2018 WILL BE BETTER (JUST)

- Slow but sustainable recovery (GDP growth 2.2%)
- ❖ Minimum wage up − 80% ( N32,500)
- ❖ Declining interest rate environment by 200 basis points
- Inflation down but up again-14%
- Fiercely competitive election process- 3 major parties
- ❖ Banking system fragilities and intervention − No crisis
- FMCG & Conglomerate stock rally





